December 2021

# Ridgefield Park Market Insights

# Compass New Jersey Monthly Market Insights

## Ridgefield Park

DECEMBER 2021

UNDER CONTRACT

UNITS SOLD

8	\$402K	\$409K	5	\$456K	\$440K
Total	Average	Median	Total	Average	Median
Properties	Price	Price	Properties	Price	Price
-33%	-8%	-3%	-37%	30%	18%
Decrease From	Decrease From	Decrease From	Decrease From	Increase From	Increase From
Dec 2020					

### **Property Statistics**

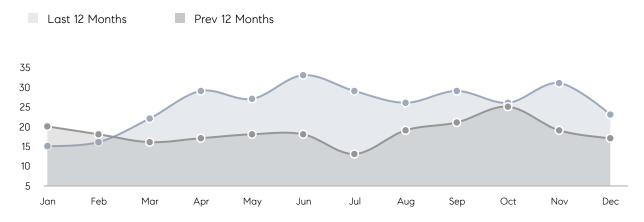
	Dec 2021	Dec 2020	% Change
AVERAGE DOM	34	25	36%
% OF ASKING PRICE	101%	106%	
AVERAGE SOLD PRICE	\$456,800	\$351,938	29.8%
# OF CONTRACTS	8	12	-33.3%
NEW LISTINGS	2	8	-75%
AVERAGE DOM	34	24	42%
% OF ASKING PRICE	101%	108%	
AVERAGE SOLD PRICE	\$456,800	\$396,167	15%
# OF CONTRACTS	7	8	-12%
NEW LISTINGS	2	7	-71%
AVERAGE DOM	-	28	-
% OF ASKING PRICE	-	100%	
AVERAGE SOLD PRICE	-	\$219,250	-
# OF CONTRACTS	1	4	-75%
NEW LISTINGS	0	1	0%
	% OF ASKING PRICE  AVERAGE SOLD PRICE  # OF CONTRACTS  NEW LISTINGS  AVERAGE DOM  % OF ASKING PRICE  AVERAGE SOLD PRICE  # OF CONTRACTS  NEW LISTINGS  AVERAGE DOM  % OF ASKING PRICE  AVERAGE DOM  % OF ASKING PRICE  # OF CONTRACTS  AVERAGE SOLD PRICE  # OF CONTRACTS	AVERAGE DOM 34 % OF ASKING PRICE 101% AVERAGE SOLD PRICE \$456,800 # OF CONTRACTS 8 NEW LISTINGS 2 AVERAGE DOM 34 % OF ASKING PRICE 101% AVERAGE SOLD PRICE \$456,800 # OF CONTRACTS 7 NEW LISTINGS 2 AVERAGE DOM - % OF ASKING PRICE - AVERAGE SOLD PRICE - # OF CONTRACTS 1	AVERAGE DOM 34 25 % OF ASKING PRICE 101% 106% AVERAGE SOLD PRICE \$456,800 \$351,938 # OF CONTRACTS 8 12 NEW LISTINGS 2 8  AVERAGE DOM 34 24 % OF ASKING PRICE 101% 108% AVERAGE SOLD PRICE \$456,800 \$396,167 # OF CONTRACTS 7 8 NEW LISTINGS 2 7  AVERAGE DOM - 28 % OF ASKING PRICE - 100% AVERAGE SOLD PRICE - \$219,250 # OF CONTRACTS 1 4

# Compass New Jersey Market Report

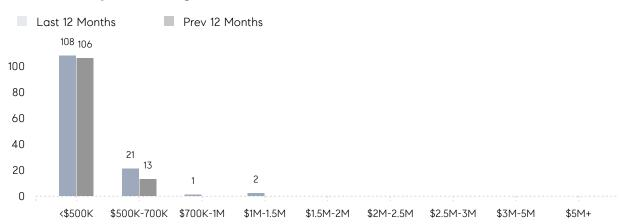
### Ridgefield Park

DECEMBER 2021

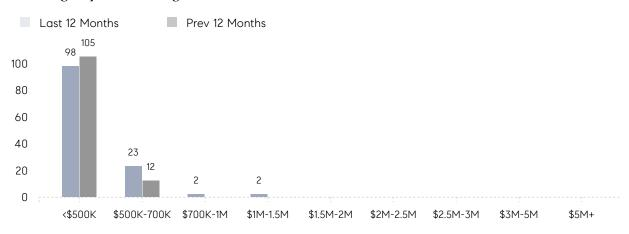
#### Monthly Inventory



#### Contracts By Price Range



#### Listings By Price Range



# COMPASS



Compass makes no representations or warranties, express or implied, with respect to future market conditions or prices of residential product at the time the subject property or any competitive property is complete and ready for occupancy or with respect to any report, study, finding, recommendation or other information provided by Compass herein. Moreover, no warranty, express or implied, is made or should be assumed regarding the accuracy, adequacy, completeness, legality, reliability, merchantability or fitness for a particular purpose of any information, in part or whole, contained herein. All material is presented with the understanding that Compass shall not be deemed to provide legal, accounting or other professional services. This is not intended to solicit the purchase or sale of any property. Any and all such warranties are hereby expressly disclaimed. Equal Housing Opportunity.

© Compass. All Rights Reserved. This information may not be copied, used or distributed without Compass' consent.